GLASGOW

Braehead Retail Park

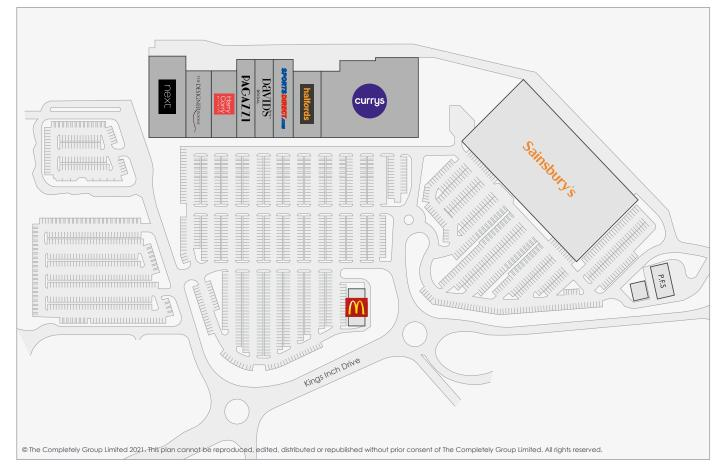






GLASGOW

Braehead Retail Park



Location

Highly visible location with direct access to the M8, junction 25a-26. Situated adjacent to the Braehead Shopping Centre on the Southern side of the river accessed via the Clyde Tunnel. The M8 motorway dissects the city and links with the M73 and M74.

Description

The Retail Park provides 104,000 sq ft situated adjacent to Braehead Shopping Centre and Sainsbury's. Retailers include Next, Halfords, Harry Corry and Currys.

Scheme size

104,000 sq ft / 9,661 sq m.

Parking spaces

6,500 spaces.

Demographics

- 1.2 million population in greater Glasgow
- UK's 3rd largest City
- No 2 UK city for annual spend
- Over 1.1 Billion to be invested in the region via the Glasgow and Clyde Valley City Deal
- 1.5m sq ft of retail, leisure and restaurants within the Braehead quarter

Annual footfall

Over 17 million customers to the Braehead quarter.

Planning consent/Use Class

Class 1 part restricted.





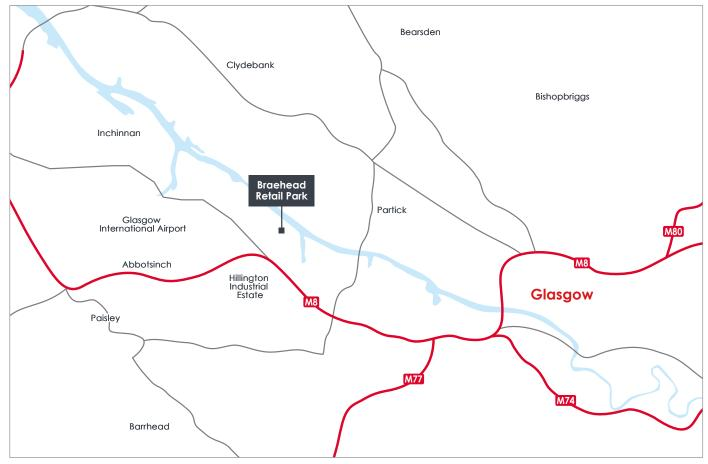


GLASGOWBraehead Retail Park



GLASGOW

Braehead Retail Park

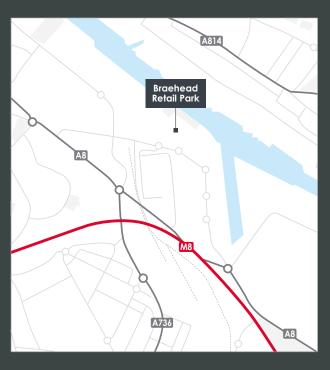








Sat Nav: G51 4BT



For further details, contact



Mark Crookes

T: 07831 265072

E: mcrookes@mcmullenre.com

Chris Linnell

T: 07967 697928

E: clinnell@mcmullenre.com

Coates & Co Property Consultants and Charlesed Surveyors

0131 225 8181

Mark Dawson

T: 0131 225 6001

E: mark@coatesandco.net

Alasdair Coates

T: 0131 225 8684

E: alasdair@coatesandco.net

however McMullen Wilson nor their client guarantees their accuracy nor are they intended to for any part of a contract. No person within McMullen Wilson's employment has authority to give any representation or warranty in respect of this property. August 2021.

© The Completely Group Limited 2020. All content and data, including text, maps, plans, drawing, and photography cannot be reproduced, edited, distributed or republished without prior conser of The Completely Group Limited and any third party holding existing rights. All rights reserved.